



IGO Limited
FY22 Results Presentation

30 August 2022

Cautionary Statements & Disclaimer



This presentation has been prepared by IGO Limited (IGO) (ABN 46 092 786 304). It should not be considered as an offer or invitation to subscribe for or purchase any securities in IGO or as an inducement to make an offer or invitation with respect to those securities in any jurisdiction.

This presentation contains general summary information about IGO. The information, opinions or conclusions expressed in the course of this presentation should be read in conjunction with IGO's other periodic and continuous disclosure announcements lodged with the ASX, which are available on the IGO website. No representation or warranty, express or implied, is made in relation to the fairness, accuracy or completeness of the information, opinions and conclusions expressed in this presentation.

This presentation includes forward looking information regarding future events, conditions, circumstances and the future financial performance of IGO. Often, but not always, forward looking statements can be identified by the use of forward-looking words such as "may", "will", "expect", "intend", "plan", "estimate", "anticipate", "continue" and "guidance", or other similar words and may include statements regarding plans, strategies and objectives of management, anticipated production or construction commencement dates and expected costs or production outputs. Such forecasts, projections and information are not a guarantee of future performance and involve unknown risks and uncertainties, many of which are beyond IGO's control, which may cause actual results and developments to differ materially from those expressed or implied. Further details of these risks are set out below. All references to future production and production guidance made in relation to IGO are subject to the completion of all necessary feasibility studies, permit applications and approvals, construction, financing arrangements and access to the necessary infrastructure. Where such a reference is made, it should be read subject to this paragraph and in conjunction with further information about the Mineral Resources and Ore Reserves, as well as any Competent Persons' Statements included in periodic and continuous disclosure announcements lodged with the ASX. Forward looking statements in this presentation only apply at the date of issue. Subject to any continuing obligations under applicable law or any relevant stock exchange listing rules, in providing this information IGO does not undertake any obligation to publicly update or revise any of the forward-looking statements or to advise of any change in events, conditions or circumstances on which any such statement is based.

There are a number of risks specific to IGO and of a general nature which may affect the future operating and financial performance of IGO and the value of an investment in IGO including and not limited to economic conditions, stock market fluctuations, commodity demand and price movements, access to infrastructure, timing of environmental approvals, regulatory risks, operational risks, reliance on key personnel, reserve and resource estimations, native title and title risks, foreign currency fluctuations and mining development, construction and commissioning risk. The production guidance in this presentation is subject to risks specific to IGO and of a general nature which may affect the future operating and financial performance of IGO.

All currency amounts are in Australian Dollars (A\$) unless otherwise noted. Net Cash is cash balance less outstanding debt, Net Debt is outstanding debt less cash balance.

Nickel cash costs are reported inclusive of royalties and after by-product credits on a per unit of payable metal basis, unless otherwise stated. Lithium cash costs are reported as COGS (cash costs of goods sold) per tonne sold and is inclusive of ore mining costs, processing, general and administrative, selling & marketing, inventory movements and royalty expense.

Underlying EBITDA is a non-IFRS measure and comprises net profit or loss after tax, adjusted to exclude income tax expense, finance costs, interest income, asset impairments, gain/loss on sale of investments, depreciation and amortisation and once-off transaction costs. Underlying EBITA includes IGO's share of TLEA net profit after tax.

Free Cash Flow comprises Net Cash Flow from Operating Activities and Net Cash Flow from Investing Activities. Underlying adjustments exclude acquisition costs, proceeds from investment sales, and payments for subsidiaries, investments and mineral interests.

IGO has a 49% interest in Tianqi Lithium Energy Australia Pty Ltd (TLEA) and therefore, as a non-controlling shareholder, recognises its share of Net Profit After Tax of TLEA in its consolidated financials. As such, IGO has provided additional information on the operating, financial and expansion activities at both Greenbushes and the Kwinana Refinery which reflects IGO's understanding of those operating, financial and expansion activities based on information provided to IGO by TLEA.

Safety & Sustainability

Maintained our commitment to industry leading performance and reporting



Focused on holistic health and wellbeing and fostering a culture of care for our people and others

Accelerated our response to climate change through our commitment to new solar capacity at Nova

Internal carbon price raised A\$3.7M during FY22

Retained our inclusion in key sustainability indexes including Dow Jones, FTSE4Good



FY22 Highlights

Remained laser focused on delivering our clean energy metals strategy



- Record EBITDA¹ underpinned by record contribution from Nova and maiden TLEA contribution
- ✓ Nova nickel production in line with guidance and cash costs better than guidance
- ✓ Record production at Greenbushes and first battery grade lithium hydroxide at Kwinana
- **✓** Enhanced nickel portfolio through strategic acquisition of Western Areas
- **✓** Portfolio of exploration and growth projects moved along the value curve
- ✓ Sustainability programs progressed and our focus on people and culture strengthened

^{1.} EBITDA is underlying EBITDA – As set out on our disclaimer page underlying EBITDA is a non-IFRS financial measure and should not be considered as an alternatives to an IFRS measure of profitability, financial performance or liquidity

FY22 Results

Strong operational performance and higher metal prices drove record earnings



	FY22 (A\$M)	FY21 (A\$M)	Inc/(Dec)	Strong nickel and lithium prices, combined with maiden earnings contribution from
Revenue from continuing operations ¹	903	672	34%	TLEA delivered YoY increase in Revenue ¹ and EBITDA
Underlying EBITDA ²	717	475	51%	
Net Profit After Tax	331	549	(40%)	YoY decrease in NPAT primarily relates to inclusion of one-off gain on Tropicana divestment reflected in FY21 results
Underlying Free Cash Flow	312	363	(14%)	
Cash	367	528	(31%)	Western Areas transaction funded from existing cash reserves and a new A\$900M debt facility
Net Cash	(533)	529	(201%)	

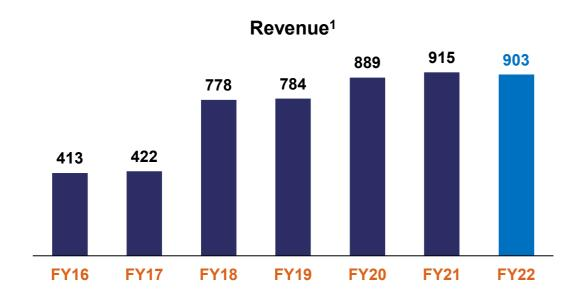
^{1.} Revenue from continuing operations. Revenue from discontinued operations (Tropicana) is not included in the above and in FY21 totaled \$243.3M.

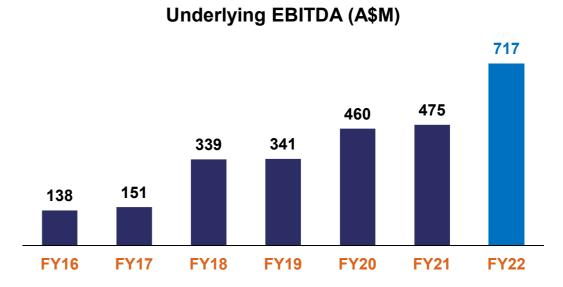
^{2.} Refer to disclaimer page for a description of underlying adjustments. These adjustments, including underlying measures of EBITDA and free cash flow are non-IFRS financial measures. They should not be considered as alternatives to an IFRS measure of profitability, financial performance or liquidity.

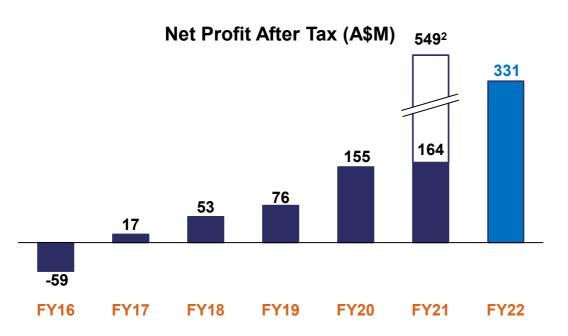
FY22 Results

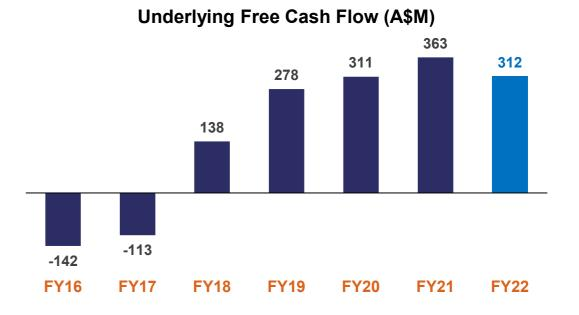
Continuing to build on our track record of financial performance











^{1.} Includes Revenue and Other Income from continuing and discontinued operations. Excludes revenue from Greenbushes.

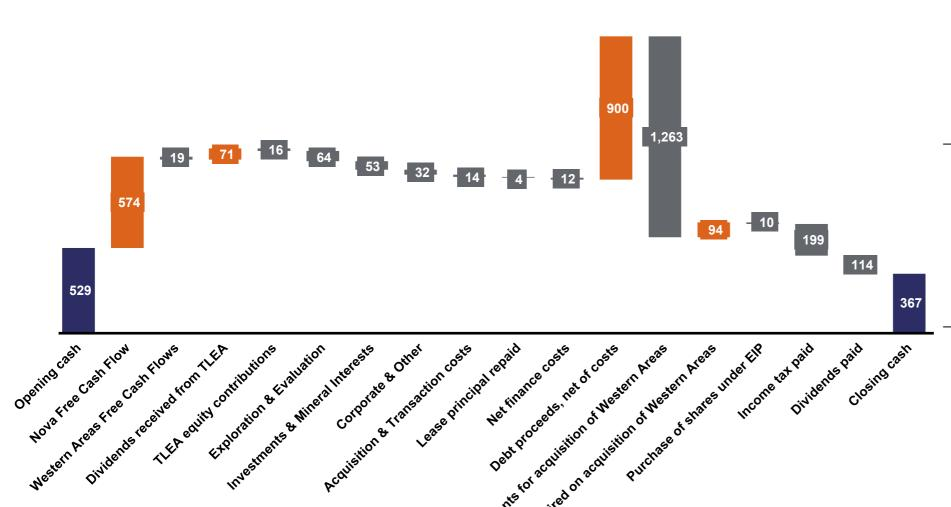
^{2.} Statutory NPAT of A\$549M includes gain on sale of the Tropicana Operation of A\$385M after tax. Profit after Tax excluding this gain was A\$164M.

FY22 Cash Flow

Strong operational free cash flow offset by income tax payment



Cash Flow Reconciliation (A\$M)



Record free cash flow from Nova driven by stronger metal prices

A\$199M income tax paid relates primarily to taxable gain on sale of Tropicana in FY21

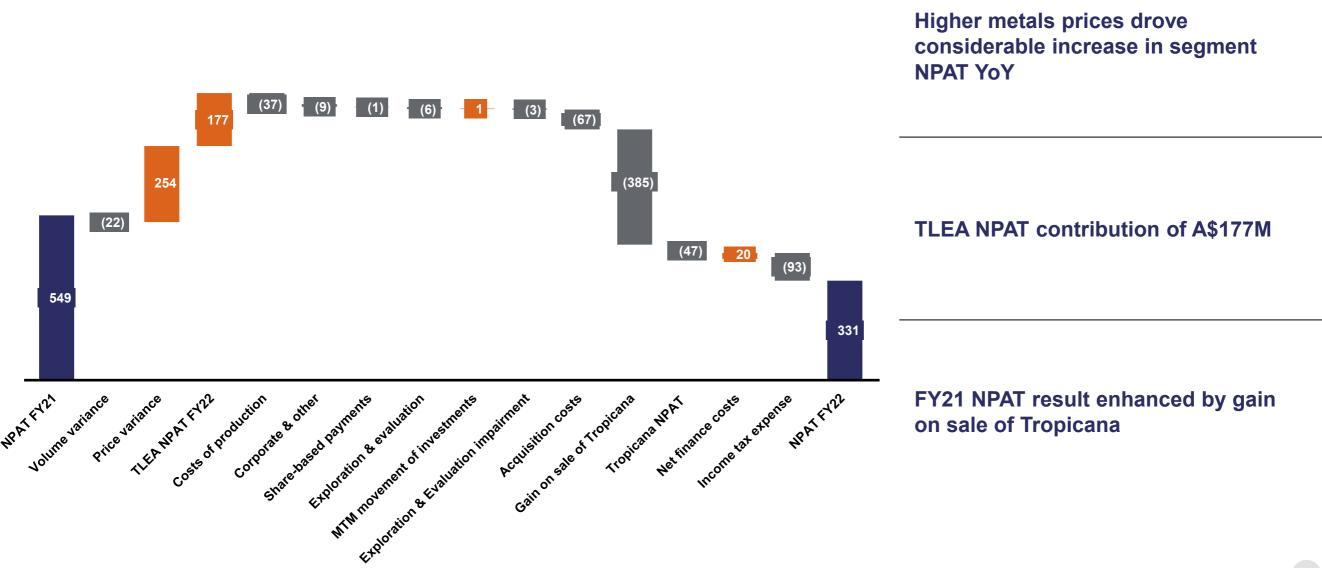
A\$71M inaugural dividend received from TLEA Joint Venture

FY22 NPAT

NPAT positively benefited from higher metals prices and TLEA contribution



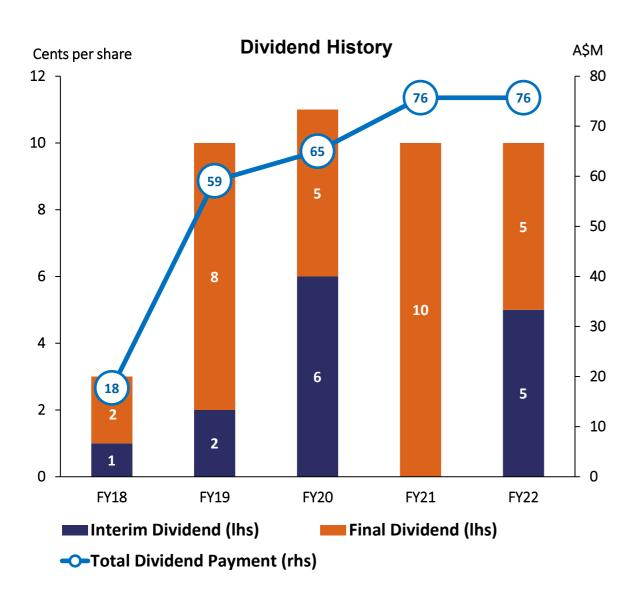
NPAT Variance FY22 vs FY21



Shareholder Returns

5c fully franked final dividend declared, consistent with capital management framework







Nova

Strong operational performance and higher nickel prices delivered an excellent FY22



FY22 Highlights

Production within guidance and cash costs better than guidance at A\$1.95/lb - lowest cost nickel operation in Australia


Underlying EBITDA: A\$631M

EBITDA Margin: 70%

Underlying Free Cash Flow: A\$574M

Free Cash Flow Margin: 64%

- Continued business improvement and cost reduction
- Complete new solar farm and battery storage to reduce emissions
- Progress electric vehicle trials
- Progress Silver Knight Feasibility Study



Cosmos

Project development strategy set to deliver a robust and resilient mining operation



Revising development plan to enable the following to be completed prior to producing first concentrate:

- Completion of shaft infrastructure
- Development of multiple ore sources underground
- Expansion of process plant to 1.1Mtpa capacity

- Finalise and execute revised development plan
- Deliver first nickel concentrate production mid-CY23
- Progress Mt Goode Scoping Study
- Advance nickel sulphate downstream Feasibility Study




Forrestania

Assessing further nickel and lithium upside

igo

Forrestania to contribute to IGO earnings from FY23 (following completion of transaction in June 2022)

- Optimise mine and processing activity
- Leverage offtake and operational synergies with Nova
- Undertake systematic review to understand exploration potential for additional nickel and lithium discovery



Greenbushes

Outstanding operating performance in FY22 as mining and processing expansions continues



FY22 Highlights

Spodumene production and COGS¹ delivered within guidance

Underlying EBITDA: A\$1,348M²

Underlying EBITDA Margin: 72%

- Progress construction of CGP3³ and supporting infrastructure
- Continue to optimise recoveries at existing processing plants
- Progress work programs to enhance sustainability performance



^{2 100%} hasis



^{3.} CGP3 is Chemical Grade Plant #3

Kwinana

Ramping up lithium hydroxide production following successful first production



FY22 Highlights

- Safely commissioned Train 1 during FY22
- Produced first battery grade lithium hydroxide in May 2022

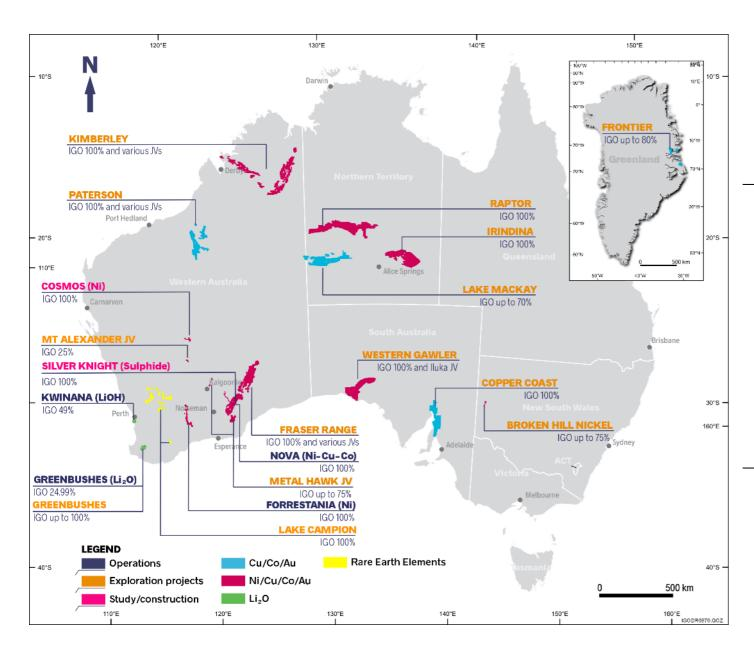
- Continue to ramp up Train 1 lithium hydroxide production
- Complete product qualification process with offtake customers
- Final Investment Decision on Train 2



Exploration

Maintaining our commitment to the discovery of the next clean energy metals projects





A\$75M budgeted in FY23 to pursue brownfields and greenfields discovery

Key Priorities

- Nova & Silver Knight (brownfield)
- Forrestania (brownfield)
- Fraser Range Project (greenfield)
- Paterson Project (greenfield)
- Kimberley Project (greenfield)

Portfolio expanded in FY22 to include Lake Campion (REE focus) and Bridgetown-Greenbushes Project (Li + Ni-Cu-PGE)

Concluding Remarks

FY22 was a highly successful year across all areas of our business




Strong financial performance enabled a 5c final dividend for FY22

Nickel business enhanced through the acquisition of Western Areas

Continued operational excellence at Nova buoyed by strong metal prices

Our lithium business made its maiden contribution to IGO earnings and delivered its first dividend

Advanced our decarbonisation program and broader sustainability initiatives





We believe in a world where people power makes amazing things happen. Where technology opens up new horizons and clean energy makes the planet a better place for every generation to come.

We are bold, passionate, fearless and fun – a smarter, kinder, more innovative company. Our work is making fundamental changes to the way communities all over the world grow, prosper and stay sustainable.

Our teams are finding and producing the specialist metals that will make energy storage mobile, efficient and effective enough to make long-term improvements to the lifestyle of hundreds of millions of people across the globe. How? New battery storage technology is finally unleashing the full potential of renewable energy by allowing power produced from sun, wind and other sources to be stored and used when and where it's needed.

This technology will impact future generations in ways we cannot yet imagine, improving people's quality of life and changing the way we live.

We believe in a green energy future and by delivering the metals needed for new age batteries, we are making it happen.

This is the IGO Difference.

Appendix 1

FY23 Guidance



Nickel Business

Nickei Business		
		FY23
		Guidance
Nickel production		
Nova	t	24,000 – 27,000
Forrestania	t	10,500 – 12,500
Total contained nickel	t	34,500 – 39,500
Copper production		
Nova	t	11,000 – 12,000
Cobalt production		
Nova	t	900 – 1,000
Nickel Cash Costs ¹		
Nova	A\$/lb	2.60 - 3.00
Forrestania	A\$/lb	7.50 – 8.50
Total Nickel Business Cash Costs	A\$/lb	4.10 – 4.70
Development, Sustaining and Improvement Capex		
Nova	A\$M	19 – 26
Forrestania	A\$M	11 – 12
Total Nickel Business Capex ²	A\$M	28 – 38

Lithium Business

		FY23
		Guidance
Spodumene Production (100%)		
Greenbushes	kt	1,350 - 1,450
Lithium Hydroxide Production (100%)		
Kwinana	kt	N/A³
Lithium Unit Costs (excluding royalties)		
Greenbushes COGS	A \$/t	225 – 275
Kwinana COGS	A\$/t	N/A³
Lithium Sustaining, Improvement and Deferred Waste capex		
Greenbushes	A\$M	420 – 480
Kwinana	A\$M	15 – 20 ⁴

^{1.} These results are not included in the FY22 actual results of the IGO Nickel Business.

^{2.} FY23 guidance for Cosmos is to be provided in October 2022 once engineering and studies are completed for the development reset plan

^{3.} IGO expects to provide production and cash cost guidance for the Kwinana refinery after the operation has reached commercial production.

^{4.} FY23 guidance is for Train I sustaining capex only. Train II capex will be guided once the FID outcome has been determined.



We believe in a world where people power makes amazing things happen. Where technology opens up new horizons and clean energy makes the planet a better place for every generation to come.

We are bold, passionate, fearless and fun – a smarter, kinder, more innovative company. Our work is making fundamental changes to the way communities all over the world grow, prosper and stay sustainable.

Our teams are finding and producing the specialist metals that will make energy storage mobile, efficient and effective enough to make long-term improvements to the lifestyle of hundreds of millions of people across the globe. How? New battery storage technology is finally unleashing the full potential of renewable energy by allowing power produced from sun, wind and other sources to be stored and used when and where it's needed.

This technology will impact future generations in ways we cannot yet imagine, improving people's quality of life and changing the way we live.

We believe in a green energy future and by delivering the metals needed for new age batteries, we are making it happen.

This is the IGO Difference.